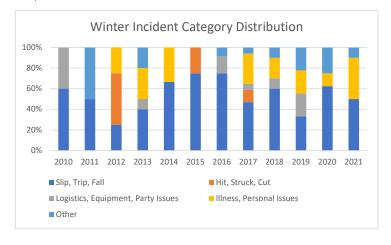
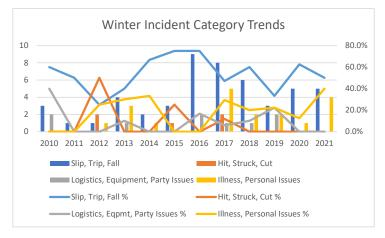
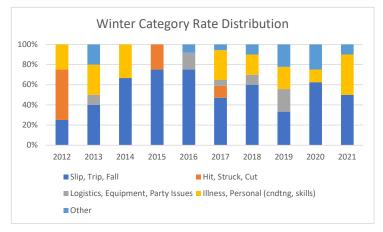
| | | | | | | | | | | | | | Grand |
|------------------------------------|-------|-------|-------|-------|-------|-------|-------|-------|-------|-------|-------|-------|-------|
| Winter by Category | 2010 | 2011 | 2012 | 2013 | 2014 | 2015 | 2016 | 2017 | 2018 | 2019 | 2020 | 2021 | Total |
| Slip, Trip, Fall | 3 | 1 | 1 | 4 | 2 | 3 | 9 | 8 | 6 | 3 | 5 | 5 | 50 |
| Hit, Struck, Cut | 0 | 0 | 2 | 0 | 0 | 1 | 0 | 2 | 0 | 0 | 0 | 0 | 5 |
| Logistics, Equipment, Party Issues | 2 | 0 | 0 | 1 | 0 | 0 | 2 | 1 | 1 | 2 | 0 | 0 | 9 |
| Illness, Personal Issues | 0 | 0 | 1 | 3 | 1 | 0 | 0 | 5 | 2 | 2 | 1 | 4 | 19 |
| Other | 0 | 1 | 0 | 2 | 0 | 0 | 1 | 1 | 1 | 2 | 2 | 1 | 11 |
| Grand Total | 5 | 2 | 4 | 10 | 3 | 4 | 12 | 17 | 10 | 9 | 8 | 10 | 94 |
| Slip, Trip, Fall % | 60.0% | 50.0% | 25.0% | 40.0% | 66.7% | 75.0% | 75.0% | 47.1% | 60.0% | 33.3% | 62.5% | 50.0% | 53.2% |
| Hit, Struck, Cut % | 0.0% | 0.0% | 50.0% | 0.0% | 0.0% | 25.0% | 0.0% | 11.8% | 0.0% | 0.0% | 0.0% | 0.0% | 5.3% |
| Logistics, Eqpmt, Party Issues % | 40.0% | 0.0% | 0.0% | 10.0% | 0.0% | 0.0% | 16.7% | 5.9% | 10.0% | 22.2% | 0.0% | 0.0% | 9.6% |
| Illness, Personal Issues % | 0.0% | 0.0% | 25.0% | 30.0% | 33.3% | 0.0% | 0.0% | 29.4% | 20.0% | 22.2% | 12.5% | 40.0% | 20.2% |



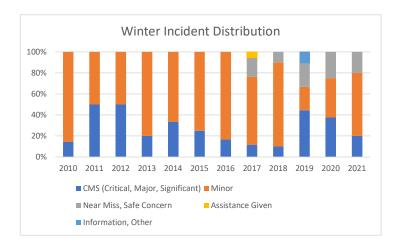


| | | | | | | | | | | | Grand |
|------------------------------------|------|------|------|------|------|------|------|------|------|------|-------|
| Winter Category Rates | 2012 | 2013 | 2014 | 2015 | 2016 | 2017 | 2018 | 2019 | 2020 | 2021 | Total |
| Slip, Trip, Fall | 0.5 | 1.9 | 1.7 | 2.0 | 4.0 | 3.8 | 2.0 | 1.0 | 1.8 | 1.9 | 2.2 |
| Hit, Struck, Cut | 0.9 | - | - | 0.7 | - | 1.0 | - | - | - | - | 0.2 |
| Logistics, Equipment, Party Issues | - | 0.5 | - | - | 0.9 | 0.5 | 0.3 | 0.7 | - | - | 0.4 |
| Illness, Personal (cndtng, skills) | 0.5 | 1.5 | 0.8 | - | - | 2.4 | 0.7 | 0.7 | 0.4 | 1.5 | 0.8 |
| Other | - | 1.0 | - | - | 0.4 | 0.5 | 0.3 | 0.7 | 0.7 | 0.4 | 0.5 |
| Grand Total | 1.9 | 4.9 | 2.5 | 2.7 | 5.4 | 8.1 | 3.3 | 3.0 | 2.9 | 3.7 | 4.2 |

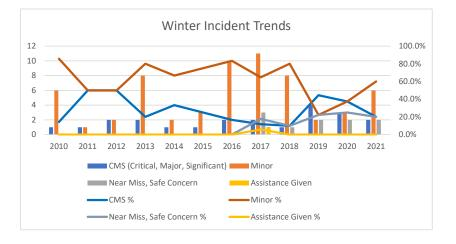




| Winter Incidents | 2010 | 2011 | 2012 | 2012 | 2014 | 2015 | 2016 | 2017 | 2010 | 2010 | 2020 | 2021 | Grand |
|------------------------------------|---------|--------|--------|--------|--------|--------|--------|--------|--------|--------|--------|--------|--------|
| winter incidents | 2010 | 2011 | 2012 | 2013 | 2014 | 2015 | 2016 | 2017 | 2018 | 2019 | 2020 | 2021 | Total |
| CMS (Critical, Major, Significant) | 1 | 1 | 2 | 2 | 1 | 1 | 2 | 2 | 1 | 4 | 3 | 2 | 22 |
| Minor | 6 | 1 | 2 | 8 | 2 | 3 | 10 | 11 | 8 | 2 | 3 | 6 | 62 |
| Near Miss, Safe Concern | 0 | 0 | 0 | 0 | 0 | 0 | 0 | 3 | 1 | 2 | 2 | 2 | 10 |
| Assistance Given | 0 | 0 | 0 | 0 | 0 | 0 | 0 | 1 | 0 | 0 | 0 | 0 | 1 |
| Information, Other | 0 | 0 | 0 | 0 | 0 | 0 | 0 | 0 | 0 | 1 | 0 | 0 | 1 |
| Total | 7 | 2 | 4 | 10 | 3 | 4 | 12 | 17 | 10 | 9 | 8 | 10 | 96 |
| CNAS 0/ | 4.4.20/ | 50.00/ | E0 00/ | 22.00/ | 22.20/ | 25.00/ | 46.70/ | 44.00/ | 40.00/ | 44.40/ | 27.50/ | 20.00/ | 22.00/ |
| CMS % | 14.3% | 50.0% | 50.0% | 20.0% | 33.3% | 25.0% | 16.7% | 11.8% | 10.0% | 44.4% | 37.5% | 20.0% | 22.9% |
| Minor % | 85.7% | 50.0% | 50.0% | 80.0% | 66.7% | 75.0% | 83.3% | 64.7% | 80.0% | 22.2% | 37.5% | 60.0% | 64.6% |
| Near Miss, Safe Concern % | 0.0% | 0.0% | 0.0% | 0.0% | 0.0% | 0.0% | 0.0% | 17.6% | 10.0% | 22.2% | 25.0% | 20.0% | 10.4% |
| Assistance Given % | 0.0% | 0.0% | 0.0% | 0.0% | 0.0% | 0.0% | 0.0% | 5.9% | 0.0% | 0.0% | 0.0% | 0.0% | 1.0% |
| Information, Other % | 0.0% | 0.0% | 0.0% | 0.0% | 0.0% | 0.0% | 0.0% | 0.0% | 0.0% | 11.1% | 0.0% | 0.0% | 1.0% |



Total



| | | | | | | | | | | | Grand |
|------------------------------------|------|------|------|------|------|------|------|------|------|------|-------|
| Winter Incident Rates | 2012 | 2013 | 2014 | 2015 | 2016 | 2017 | 2018 | 2019 | 2020 | 2021 | Total |
| CMS (Critical, Major, Significant) | 0.9 | 1.0 | 0.8 | 0.7 | 0.9 | 1.0 | 0.3 | 1.3 | 1.1 | 0.7 | 1.0 |
| Minor | 0.9 | 3.9 | 1.7 | 2.0 | 4.5 | 5.3 | 2.6 | 0.7 | 1.1 | 2.2 | 2.8 |
| Near Miss, Safe Concern | - | - | - | - | - | 1.4 | 0.3 | 0.7 | 0.7 | 0.7 | 0.4 |
| Assistance Given | - | - | - | - | - | 0.5 | - | - | - | - | 0.0 |
| Information, Other | - | - | - | - | - | - | - | 0.3 | - | - | 0.0 |
| Total | 1.9 | 4.9 | 2.5 | 2.7 | 5.4 | 8.1 | 3.3 | 3.0 | 2.9 | 3.7 | 4.3 |

